





ALLWEILER SNA[™] SERIES PLUG & PLAY PUMPING SOLUTION FOR LUBE OIL APPLICATIONS

SETTING A NEW STANDARD FOR API 676/682











THE LUBE OIL PUMP THAT SKID BUILDERS CAN RELY ON

Lube oil skid builders must be highly flexible when receiving orders for API 676/682 applications. In serving the industry, skid builders must have supplier partners that are equally flexible and reliable. If those suppliers can offer quality and reliable solutions with cost-effective pricing and reasonable delivery times, they are positioning their customer for success.

Introducing CIRCOR's Allweiler SNA series, the next-generation industrial lube oil three-screw pump systems, when nothing less than API-level quality will do. Engineered to last, SNA series is built to API 676/682 guidance. Allweiler's newly developed pumping system has a solution to fit applications that require oil lubrication, including:



REFINERIES
(GAS COMPRESSORS, GEARBOX)



POWER PLANTS
(OIL COOLING, EMERGENCY AND BEARING PUMPS)



COMPRESSORS, TURBINES AND LARGE SCALE PUMPS



JACKING OIL & SEAL OIL SYSTEMS



LARGE GEAR TRANSMISSIONS



MACHINES USED IN MINING, CEMENT PLANTS & STONE BREAKING



TRANSPORTATION CONVEYOR SYSTEMS




COAL MILLING



FLOATING PRODUCTION STORAGE AND OFFLOADING (FPSO) VESSELS

FLEXIBILITY STARTS WITH OPTIONS – AND WE HAVE THEM

By using screw connections with two different flanges for the inlet and one for the outlet, instead of welded connections, together with intuitive pump feet, the Allweiler SNA becomes a plug-and-play solution for connecting to any application with ease.



CHOOSE BETWEEN TWO MOUNTING SCHEMES



SNAH

Foot-mounted design for baseplate mounting



SNAF


Flange-mounted design that attaches to a footless motor; no welded connections*

*Not in accordance to API 676

A NEW STANDARD OF FLEXIBLE CONNECTIVITY

Allweiler's intuitive design solution keeps you on track for delivery, even if the project has suddenly changed inlet and outlet positions. The Allweiler SNA series allows for customized setups in any of 12 ways.


DISCHARGE (As seen from drive side)



ALLWEILER RELIABILITY FOR EVERY LUBE OIL APPLICATION

Allweiler SNA is a self-priming, low vibration three-screw pump series that has the advantages of positive displacement technology.

The pump provides smooth handling of the liquid, offers wide viscosity and temperature ranges and maintains critical flow requirements even with back-pressure increases, as well as delivers reliable high volumetric efficiency. The Allweiler SNA pump is available in a bare shaft version, but also as an aggregate solution complete with baseplate, coupling, lantern and motor – providing a fully plug-and-play solution for the most diverse applications.



APPLICATIONS


100% STEEL CONSTRUCTION STANDS UP TO DEMANDING APPLICATIONS

Built to API 676 guidance, the Allweiler SNA is a self-priming pump, with spindles and housing made completely of steel, providing optimum running properties under critical conditions. The idler screws are hydraulically driven, and the axial thrust is fully compensated hydrostatically, creating a hydrodynamically balanced pump.

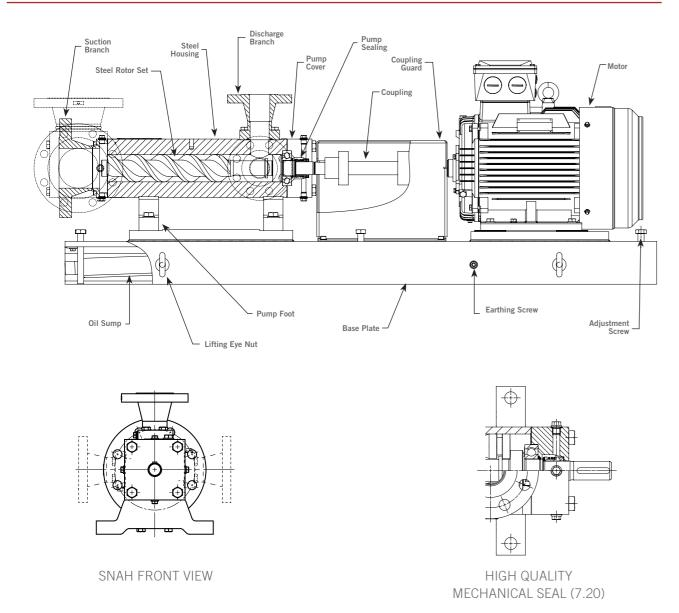
CHOOSE THE RIGHT SNA SEAL

Your basic sealing requirement can be covered with Allweiler's high quality mechanical seal (7.20).

When more demanding applications call for the seal to have additional functions such as connecting additional sealing systems, leakage draining, easier maintenance and flagship reliability, Allweiler offers two compact cartridge seals to cover all requirements. Choose between a cartridge seal (13.5) with a certain amount of deviation of API 682, and one that meets nearly 100% of API 682 (7.21).

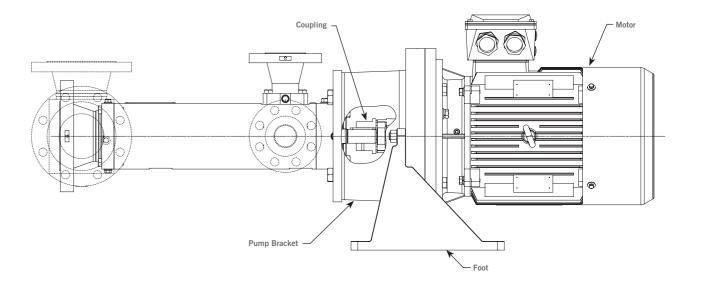


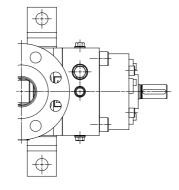
SNAH VERSION

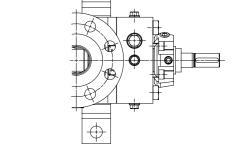


4 BASIC VARIANTS		6 PUMP SIZES		3 PRESSURE RATINGS		12 FLOW Directions		TOTAL Variants
SNAH with seal 7.20 SNAF with seal 7.20 SNAH with seal 7.21 SNAH with seal 13.5	X	Size 40 Size 80 Size 140 Size 210 Size 280 Size 440	X	Inlet 150 lbs / Outlet 300 lbs Inlet 150 lbs / Outlet 150 lbs Inlet 300 lbs / Outlet 300 lbs	X	Axial to top Axial to left Axial to right Top to top Top to left Top to right Right to top Right to left Right to right Left to top Left to left Left to right	=	864 bare shaft pump variants 3000 system variants

SNAF VERSION







(SEAL 7.21) CARTRIDGE SEAL (ES DESIGN) CORRESPONDING TO API 682

BASIC CARTRIDGE SEAL (13.5) WITH DEVIATIONS TO API 682

PERFORMANCE DATA									
CAPACITY	Q	30	UP TO	880 I/min					
DISCHARGE PRESSURE (Including intermittent operation)	Pd		UP TO	20 bar¹					
INLET PRESSURE	Ps		UP TO	2 bar					
LIQUID TEMPERATURE	t		UP TO	100 °C					
LIQUID VISCOSITY	v	10	UP TO	750 mm²/s					

¹ Intermittent operation refers to: Alternating loads when the pump is frequently switched on and off (such as speed variable oil drives on turbines).



CIRCOR is a market-leading, global provider of integrated flow control solutions, specializing in the manufacture of highly engineered valves, instrumentation, pumps, pipeline products and services, and associated products, for critical and severe service applications in the oil and gas, power generation, industrial, process, maritime, aerospace, and defense industries.

Excellence in Flow Control

Asia | Europe | Middle East | North America | South America

ALLWEILER GmbH Allweilerstr. 1 78315 Radolfzell Germany +49 7732 86 0

CIRCOR 1710 Airport Rd Monroe, NC 28110 USA

Unit 804, Venture International Park Building B No. 2679 Hechuan Road Shanghai 201103 China +86 21 6248 1395



circorpt.com/SNA